Specifications								
Model		FC8000-60	FC8000-75	FC8000-100	FC8000-130	FC8000-160		
CPU		32-Bit						
Configuration								
Max. cut width (expand	ed mode)	610 mm (24 in)	762 mm (30 in)	1067 mm (42 in)	1372 mm (54 in)	1626 mm (64 in)		
Mountable media	Max. width	770 mm (30.3 in)	920 mm (36.2 in)	1224 mm (48.2 in)	1529 mm (60.2 in)	1850 mm (72.8 in)		
	Min. width	50 mm (2 in)						
Max. cross cut area		734 mm (28.9 in)	886 mm (34.9 in)	1191 mm (46.9 in)	1496 mm (58.9 in)	1750 mm (68.9 in)		
Max. cutting speed (Ax	al)	1485 mm / sec (58.5 in/s) at a 45° angle						
Max. axial acceleration		4.0 G (39.2 m/s2)						
Cutting pressure		20 g to 600 g (0.196 N to 5.88 N) in 48 steps						
Min. character size *1		3 mm (0.125 in) alphanumeric Helvetica med. Font						
Mechanical resolution		0.005 mm (0.0002 in)						
Programmable resolution		GP-GL: 0.1 / 0.05 / 0.025 / 0.01 mm , HP-GL <sup>™</sup> : 0.025 mm						
Repeatability *2 Max. 0.1 mm / 2 m (0.0039 in / 80in)								
Tools		Accepts (1) cutting blade, (1) plotting pen, or (1) pouncing tool ; Second penholder (optional)						
Blade types Supersteel (0.9 mm or 1.5 mm), Sapphire(1.5 mm)								
Pen types		Water-based fiber-tip, oil-based ballpoint, and disposable ink pens						
Pouncing tool type		Requires optional pouncing tool : (PPA33-TP12, 1.2-mm pin diameter)						
Media types			Self-adhesive vinyl film, diamond grade, fluorescent film, reflective film, AmberlithTM, RubylithTM, window film, high-intensity reflective film <sup>3</sup> , paint protection film, up to 0.25 mm tick, sandblast resist rubber up to 1 mm thick, etc.					
Compatible paper for pouncing Regular paper from 0.06 to 0.13 mm thick								
Standard interfaces		RS-232C / USB2.0 (Full spee	d) Option:Ethernet (10 BASE-	Г / 100 BASE-TX)				
Buffer memory		2 MB						
Command sets		GP-GL / HP-GLTM *4						
LCD display Graphic ty	pe	3 inches LCD backlight type						
Power supply		100 to 240 VAC/50 to 60 Hz (Auto switching)						
Power consumption		160 VA max.						
Operating environment		Temperature: +10° C to +35° C						
		Humidity: 35 % to 75 % (non-condensing)						
Guaranteed accuracy environment		Temperature: +16° C to +32°						
		Humidity: 35 % to 70 % (non-condensing)						
External dimensions (V	V x D x H)	1128 x 715 x 1219 mm	1278 x 715 x 1219 mm	1578 x 715 x 1219 mm	1878 x 715 x 1219 mm	2138 x 715 x 1219 mm		
including stand *5	<i>,</i>	44.4 x 28.1 x 48 in	50.3 x 28.1 x 48 in	62.1 x 28.1 x 48 in	73.9 x 28.1 x 48 in	84.2 x 28.1 x 48 in		
Weight including stand		38 kg (83.8 lbs)	42 kg (92.6 lbs)	46 kg (101.4 lbs)	54 kg (119 lbs)	59 kg (130 lbs)		
Compatible OS		Windows 2000 / Windows XP / Windows Vista Macintosh OS 10.2 or later						
Certifications	ations UL, cUL, CE marking, RoHS, China RoHS							

Option		Supply	Supply			
Model	Specifications	Item	Model	Specification		
RSK0020	Multi-media stocker for FC8000-60	Cutter blade	CB09UA-5	Super steel with spring		
SK0021 Multi-media stocker for FC8000-75		-	CB15U-5	Super steel		
RSK0022	Multi-media stocker for FC8000-100	_	CB15U-5SP	Super steel with spring		
RSK0023	Multi-media stocker for FC8000-130		CB15U-K30-5	Super steel		
ISK0024     Multi-media stocker for FC8000-160       CK009-K     2 pen type (dealer option)       OPH-A21     Flange for FC8000		_	CB15U-K30-5SP	Super steel with spring		
			CB15UA-K30-2	Super steel, for high intensity reflective film		
		_	CB15UB-2	for small letter cutting		
OPH-A23	network interface(dealer option)	-	CB15U-K20-2SP	for sand-blast rubber sheet		
1 The CB15UB cutter blade is recommended when cutting characters which size is 10 mm or smaller.		Cutter plunger	PHP32-CB09N-HS	0.9mm cutter plunger		
			PHP32-CB15N-HS	1.5mm cutter plunger		
			PHP31-CB09-HS	0.9mm cutter plunger		
	h Graphtec specified media and conditions.		PHP31-CB15-HS	1.5mm cutter plunger		
			PHP31-CB15B-HS	1.5mm cutter with spring plunger		
	blade and a reinforced backing sheet must be used ntensity reflective film.	Water-based fiber-tip pen	KF550-S1	Black x 2, Red, Blue, Green x 1		
	red trademark of Hewlett-Packard Company.		KF551-RD	Red x 5		
			KF552-BK	Black x 5		
5 Tolerance : +/- 5 mn	n		KF555-BL	Blue x 5		
			KF556-GR	Green x 5		
		Oil-based ballpoint pen	KB140-S1	1Black x 2, Red, Blue, Green x 1		
			KB141-RD	Red x 5		
			KB142-BK	Black x 5		
			KB145-BL	Blue x 5		
			KB146-GR	Green x 5		
		Oil-based ballpoint pen plunger	PHP31-BALL	2 plungers		
		Cross-Cutter blade	CT01H	Standard type		
			CT02U	High durability type		
		Loupe	PHP61-LOUPE	Pen type loupe with 6 x magnification		

PPA33-TP12

Pouncing pen

Brand names and product names listed in this brochure are the trademarks or registered trademarks of their respective owners. Specifications are subject to change without notice.

RoHS Compliant model

# GRAPHTEC

# CUTTING PLOTTER FC8000-60/75/100/130/160 NEW FC8000 series

## Ease of Use! The best precision Grit-rolling Cutter

# Highest cutting force in its class 600gf maximum cutting force for cutting wider variety of materials.

Fastest cutting speed in its class 1485mm/s maximum cutting speed for the higher productivity.

**Reliable long-length tracking** Stronger internal structure for improved media handling. The Optional flange set, new designed media basket and 3 different pressure push rollers provides more control on long length cutting for guaranteed 50 feet tracking.

#### Five sizes choose from

The series come in cutting width of 24", 30", 42", 54" and 64" to fit your requirements. \* When Using with Graphtec specified media and cutting condition.

# **Ease-of-use operation** Cutting Plotter Controller Software enables remote

control via a Pc. 3 inch LCD display with interactive operation panel. ARMS4.0, Advanced Registration Mark Sensing system for improved handling.

FC8000-160 (64inch)

FC8000-130 (54inch)

FC8000-100 (42inch)

FC8000-75 (30inch)

FC8000-60 (24inch)

Graphtec Corporation 503-10 Shinano-cho, Totsuka-ku, Yokohama 244-8503, Japan Tel:+81-45-825-6250 Fax:+81-45-825-6396 Email : webinfo@graphtec.co.jp

http://www.graphteccorp.com

GRAPHTEC



# **FC8000 series Graphtec's Flagship Grit-rolling cutter** Providing the high performance and functions and greater ease o

## Family of 5 sizes with superior specifications and Enhanced functions.

Highest cutting force in its class. 600gf maximum cutting force for cutting wider range of materials.

Fastest cutting speed in its class. 1485mm/s maximum cutting speed for the highest productivity.

#### Reliable long-length tracking capability. The 3 step push roller provides a more stable long length cutting for 15m (50feet) tracking guarantee for cutting wider range of materials \*When Using with Graphtec specified media and cutting condition.

Wide range of cutting areas. Up to 24", 30", 42", 54" and 64" width media can be cut by each size of models



3 inch LCD operation panel

3 inch LCD display with interactive operation and icon menu enables easy-to-use key operation. Further more, plotter conditions are displayed by icons, so the setting conditions can be checked without key operations. ration Panel • Interactive Menu Screen • Icon Menu Screen

Direct Cross Cut Key
Direct Fast Key for Position moving



3 step push roller pressure Push roller pressure is changeable in 3 steps Setting of suitable pressure to match the medias is possible \* Excluding the 60 and 75 size. For the both ends of the 100, 130 and 160 size, the pressure position is selectable from 2 steps.

Perforation cut and half cut Using the perforation cut function, cutout of the media is possible You can easily cutout the jobs such as stickers

Variegated possibility of extending


by cutting function

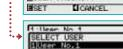


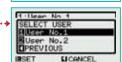
For cutting of pattern papers.

## **Enhanced functions for higher** productivity and Expanded applications









Save two user settings with 8 condition settings for each user.

 Access at the user selection of control panel. User name assigned in PC is displayed as the user name •USER PRIORITY can be set as the control panel or PC.

FC8000 Setting items

•Tool •Cutting force •Cutting speed Acceleration
Perforation pattern Tool number
Tangent control Distance compensation

Possible to use as if 2 cutting plotters



One cutter is shared by 2 users.

Using multiple types of media. Quickly change to customized setting for each type of media.

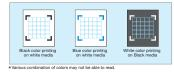
#### Using different software package with command language.

Instantly change to customized settings for different software packages

## ARMS4.0

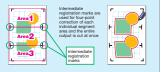


By memorizing the sensor's pre-read numbers on media and registration mark. ARMS4.0 can now read registration marks in colored background. (some contrast is necessary for ARMS4.0 to read)





The intermediate registration marks in the media feed direction are detected to allow four-point correction for each individual segment area. This enables high-precision positioning of the whole area of skewed prints produced using long-length printing

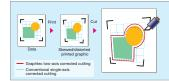


#### **P** Automatic registration mark detection

The first registration mark is detected automatically, eliminating the need to move the sensor to the registration mark manually. Subsequent registration marks are automatically redetected even if sensing errors occur, simplifying the process of registration mark sensing.

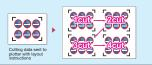
#### ORIGINAL Four-point registration mark 4 (two-axis skew) correction

Four-point registration mark sensing and X/Y-axis correction uses high-precision positioning to ensure accurate cutting of graphics that have been distorted during the printing and laminating process



#### Multiple registration mark Multi correction

Lavout instructions are sent together with the cutting data for designs printed using layout functions such as set in a RIP, enabling continuous detection of registration marks for cutting. This feature is valuable when high accuracy is needed for cutting an array of copies



#### Supports registration mark commands

from a PC. Registration mark data including size and spacing can be controlled to simplify operations

 Cutting Master 2 Plotter Controller

## Superior software to help improve the pro and efficiency is included as standard.

#### **Cutting Plotter Controller**

Using the controller, plotter operation and setting can be executed from PC. The tool condition which is set by controller can list up to 100 subjects, the contents of the list can be saved in PC as a file or can be read. Also the tool conditions set by plotter operation panel are readable into controller.

Read setting conditions are editable and can be reset to plotter side. Further more obtaining and displaying plotter

error information and condition information can be saved as a file

## Compatible OS Windows 2000, XP, Vista



# TO OTHER DESIGNATION OF THE OTHER DESIGNATIONO

Cutting conditions setting



Various cutting conditions such as cutting force and cutting speed can be stored Once it is stored, you can cut with suitable cutting conditions just by selecting the pre-stored conditions











Registration mark commands are provided to control ARMS functions

# FC8000 series

# use.



Die cut or perforation cut for sticker For detailed or delicate cutting.



Large size print & cut For big-size cars or window display.



High intensity reflective film \* For traffic sign.

\*1:Using CB15UA, Reinforcement of media backing by PVC film for prevention of media skew. \*2:There is a limitation for maximum thickness of media for cutting.

Khibition spess

# ductivitv

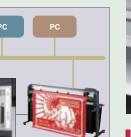
#### **Cutting Master 2**

This plug-in software allows direct cutting from Adobe Illustrator and Corel Draw. Create graphics or text, then output directly to the plotter.





\*3:Adobe Illustrator Ver.8 or later (Mac OS Ver. 10.2 or later) / CorelDraw Ver.10.2 or later



#### Holders (option) Store up to 3 extra full-length rolls easily at the foot of vour plotters.

#### **Bi-directional media** loading

For the ultimate convenience and versatility, users now have the option to load media from either the front or back of the FC8000, depending on location and requirements of the plotter.



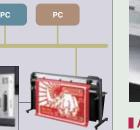
Window film For cutting of various shape of window film.



For masking of stone material

#### Corresponding to Network connection (option)

Multiple plotters can be operated by one PC via network connection and also single plotter can be shared by multiple PCs. The interface allows user to access with longer cable.



# Multimedia Roll



2 pen : Cutter and Ball point pen (option)

With optional 2nd pen holder, both pen and blade can be mounted at the same time. The cutter will switch

automatically per the software, thus improving the

Application for Garment The FC8000 series can be used for the Apparel market, in pattern making and marking.

# Light point

The light pointer provides an alternative to the automatic ARMS system, allowing users to manually detect registration marks.

#### Automatic cross cutter

The automatic cross cutter provides a simple solution for obtaining a straight sheet cut-off of your finished job.

#### Media supply mechanism

The media supply mechanism assists users to load and align the media accurately.

# The world's number one cutting plotter







JUILING PLOTION COMMA





ABMS 4.0 (Automated optical sensor)

#### Sophisticated tangential control algorithms

When the Tangential Control mode is engaged, the FC8000 over-cuts the mechanical tangential system both in speed and output quality by controlling the blade rotation. The on-board tool height sensor detects the blade tip's landing on the media surface, then intelligently and precisely aligns the blade rotation for the following cutting operation, all in a fraction of a microsecond

Graphtec's proprietary technology allows this sophisticated feature to completely eliminate distorted, rounded, or lifted corners-even when highly intricate design cutting is required on 0.025mm (1 mil) vinyl film or up to 1.25mm(50mil)sandblast rubber. This innovative and high precision system architecture is what enables the FC8000 to cut small text strings on vinvl. There is no other cutter/plotter on the market that can match the FC8000 Series' unsurpassed precision and built-in intelligence.

### Intelligent soft Landing Tool

Improved cutting/plotting quality and prolonged tool life are just a few of the outstanding standard features you can expect from the FC8000 series, made possible by the innovative Intelligent Soft Landing Tool. The Graphtec proprietary closed-loop servo actuator, with an integrated precision sensor, ensures quick precise, yet gentle tool contact with the material surface during up and down motions. In addition to superior and accurate output, the Soft landing feature prolongs the life of the cutting/plotting tool and maximize throughput performance.

The innovative Intelligent Soft Landing Tool provides not only consistent and optimum cutting quality throughout the job but the benefit of Lower operating cost as well.

